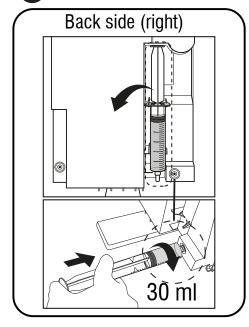


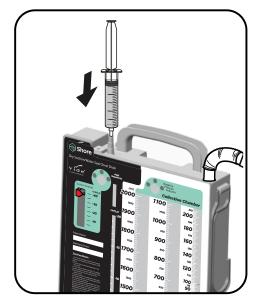


ST381-0001 **Dry Suction/Water Seal Chest Drain**


Water Seal



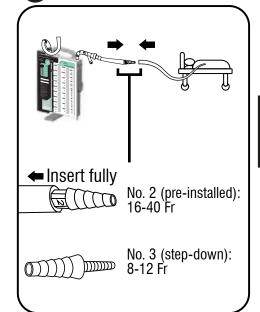
2 Or Fill Sterile Water into the Suction Port



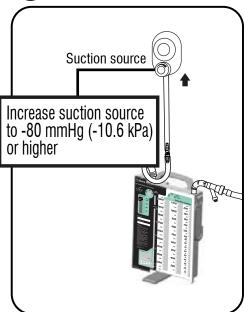
3 Suction Control



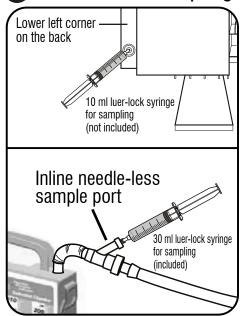
Patient Tube



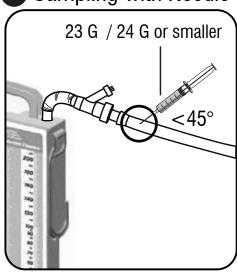
Suction Source



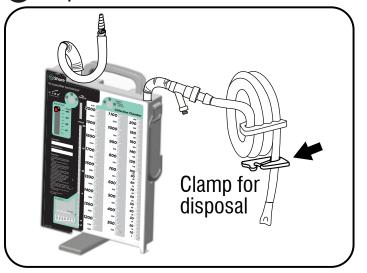
6a Needle-less Sampling



6b Sampling with Needle



Disposal





See Video
IFU-ST381-101.001